

FAST ACCURATE POWERFUL

STRUCTURAL ANALYSIS & DESIGN SOFTWARE WITH LOCAL SUPPORT

WORK MORE EFFECTIVELY

SCIA ENGINEER




SCIA Engineer is an integrated, multi-material analysis and design software for all kinds of structures. Its wide range of functionality makes it the perfect solution for any construction type from the simple to the complex. Design office buildings, industrial plants, bridges or any other project, all within the same easy-to-use environment.

It is an efficient and accurate software for structural engineers that includes a powerful modeling environment, a high-performance mesh generator and a very fast finite element solver, as well as integrated tools to check or optimize the structure to a variety of international and national building codes.

SCIA Engineer was designed from the ground up to perfectly plug into BIM workflows, seamlessly converting input from architects or transferring your models to other key software you and your project stakeholders use.

SCIA Engineer is powered by our dedication to R&D and innovation, combined with input and inspiration from our customers.

Establis/Technocon, Barco One Campus (BE)



ALL-IN-ONE, FLEXIBLE, ADVANCED ANALYSIS

Powerful 3D modeling software that allows you to model, visualize and analyze different structures, materials and loads - quickly, easily and accurately.

THE PERFECT PRODUCTIVITY BOOSTER

Logical user interface, intuitive workflow, cuttingedge technologies and powerful tools, such as load generators, one-click report update, make your work in SCIA Engineer faster, smoother and more effective.

UNDERSTAND AND CONTROL YOUR MODEL

Experience full control over all data in small or large models while designing your structure in compliance with implemented international codes. Customize the report to meet the clients' expectations and requirements.

MORE CONNECTED WITH BIM WORKFLOWS

SCIA Engineer interoperates with BIM software used by architects, engineers, government authorities and contractors. This promotes openness that is futureproofed, giving you the possibility to collaborate more easily with industry stakeholders, reuse existing data or rework models at a later date, resulting in saved time and costs.


EXPERT HELP EVERY STEP OF THE WAY

Localized technical support is provided by specialists, with structural engineering backgrounds, who know the software and how to apply their knowledge to help you get up to speed quicker, understand results better, answer model-specific questions and apply your own parameters and formulas.

THE WHOLE DESIGN PROCESS IN ONE MODEL



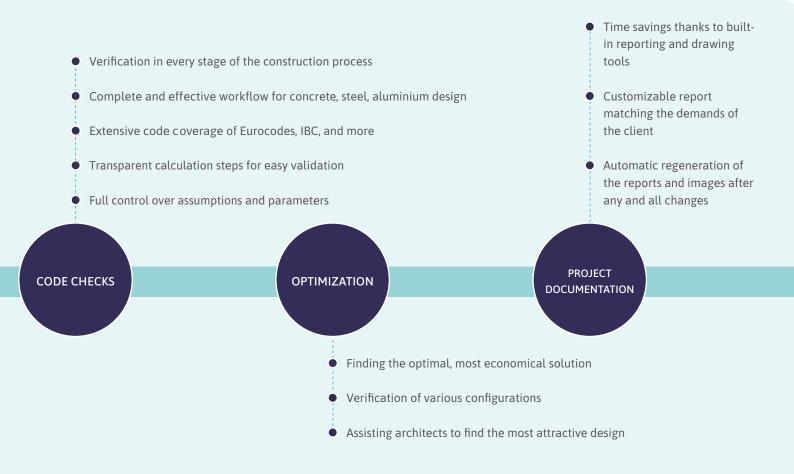
- Advanced nonlinear analysis, cable analysis, various 2nd & 3rd order methods 🎈
 - Background FE mesh generation with automated refinement
 - Verification of results separately per element or for the whole mode



Building, Aviatica Office Building (CZ).

FAST ANALYSIS AND DESIGN OF ANY STRUCTURE - FROM SIMPLE TO COMPLEX

The ability to keep pace with the challenges of modern structural design requires both extensive expertise and the right tools. For the latter, SCIA Engineer helps you deal with architects' unconventional ideas, tight time schedules, as well as repetitive day-to-day work. SCIA Engineer is a reliable partner for structural engineers. Its powerful CAD-like modeling, robust finite element engine, advanced types of calculation, easy-to-follow, code-compliant, multi-material design and customizable and clear reports make it the ideal solution for a wide range of engineering projects.




ALL-IN-ONE, FLEXIBLE, ADVANCED ANALYSIS

1. Zonneveld Ingenieurs - Utrecht City Hall (NL). Static analysis of the structure and entrance façade with irregular geometry.

2. Flemish Government - Arch Bridge over the Albertkanaal (BE). Stability and nonlinear analysis of a 161m long bridge.

3. IG Gölkel - Stuttgart Airport Office Complex (DE). Analysis of partly pre-stressed girders and natural frequencies.

3



We use SCIA Engineer on many projects. Its unique ability to integrate advanced non-linear analysis and multimaterial design, with physical structural modeling, and its interoperability with various other software programs make it simply invaluable."

Tom Webster, Principal Engineer – AECOM



4. Procalc - Sludge Digester (BR). Modeling, analysis and design of concrete shells.

5. Dynamic modal analysis of a bridge.

6. Skála a Vít - Congress Center (CZ). Steel roof with complex geometry.

ANALYZE ALL STRUCTURE TYPES

Invest in just one tool to handle all your projects SCIA Engineer supports all commonly used construction materials, all types of structures and many different analysis types.

Freedom to model anything

Effectively combine various materials for any geometry – simple or complex. A powerful user interface and CAD-like modeling provide flexibility to address any project type.

Advanced analysis and accurate results

With SCIA Engineer, you can perform the type of analysis that corresponds to the complexity of the project: linear, nonlinear, stability, dynamic, seismic, etc. Automated mesh refinement guarantees quality results every time.

WORK THE WAY YOU LIKE

SCIA Engineer allows you to organize your work in a way that best suits your practice and needs.

Freedom to organize your model

Tools like layers, stories, entity types, among others, help you to create, organize and maintain the model of the designed structure.

Flexibility in visualization

Both during model definition and results evaluation, you have various options at hand to visualize what matters the most. Numerous display options (e.g. clipping box, parameters of visual style) together with filtering tools (selections, activity, etc.) give you the required flexibility when creating or evaluating the model.

Customizable level of detail for your reports

Adjust the project report for any content and level of detail. Define templates which follow your company standards and use your engineering reports to showcase the quality of your work.

THE PERFECT PRODUCTIVITY BOOSTER

CUTTING-EDGE TECHNOLOGIES AND TOOLS FOR EFFECTIVE WORK

Boost your productivity with a structural analysis tool that integrates cutting-edge technologies and innovative automation tools to speed up time-consuming tasks.

64-bit support and parallel processing

SCIA Engineer can utilize all available computing power, enabling you to analyze and design even large structures in no time.

Advanced generators

Typical situations can be largely automated thanks to the built-in or user-defined parametric templates for various geometries, powerful load generation tools (wind, load panels, mobile loads) or even fully customizable calculation report templates.

Intuitive workflows for code design

Whatever the material, the structural elements are checked or even optimized in a natural workflow that fits typical engineering practice, effectively delivering the most economical reinforcement, steel section size, composite beam details, etc.



SUPPORTING YOU IN HANDLING PROJECT CHANGES

Structural engineers are always confronted with changes in the project. SCIA Engineer's elegant approach to modeling and finite elements empower you to quickly react to any modification of the project.

Object-oriented user interface

Every structural element and boundary condition is visualized graphically in 3D and can be selected to reveal and modify all its properties in a dedicated dialogue. Utilize powerful tools to select objects or apply the properties from one element to another one.

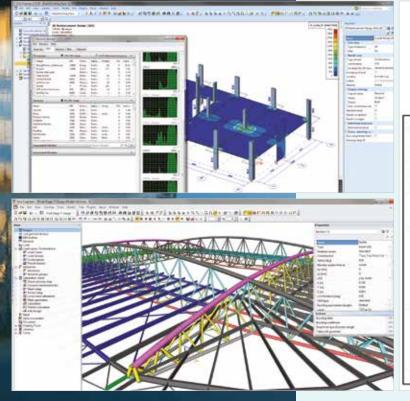
Let the software worry about the mesh

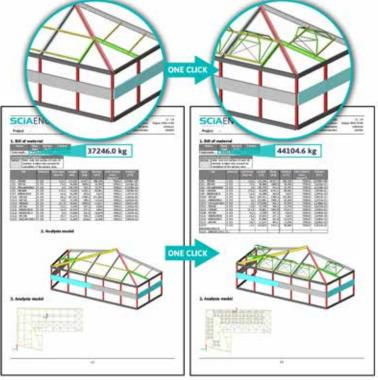
All loads, supports etc., are applied directly on the geometry (even on curved shells), independently of the underlying finite element mesh. When changes occur, simply modify the project accordingly. The loads and supports remain valid and the mesh is updated automatically.

One click to update your final report

After you've created the perfect final report, significant changes may still occur. With SCIA Engineer, you can simply hit the "Refresh" button to have everything updated and ready to print!

Left top image: Parallel processing. Left bottom image: Object-oriented UI Below: One-click report update





UNDERSTAND AND CONTROL YOUR MODEL

• ORGANIZE AND REVIEW EVERY ASPECT OF THE STRUCTURE

Numerous display options and navigation tools allow you to focus on a specific part of the structure. Full control over every operation and a deep understanding of the calculation builds up a complete trust in the precision and safety of the design.

Complete model data at a glance

The geometrical model, boundary conditions, loads as well as other properties are visually represented on the screen. This allows you to immediately review the input data, giving you confidence in your model.


Easy control over large models

Navigation and filtering tools like layers, activity, clipping box, selections and table input enable you to visualize and review every element individually as well as in the context of a group.

Customizable and always up-to-date documentation

Integrated tools like picture gallery, paperspace and the customizable Engineering Report, help you to present the project to other stakeholders. These tools are invaluable when the project needs to be inspected closely throughout the various revisions.






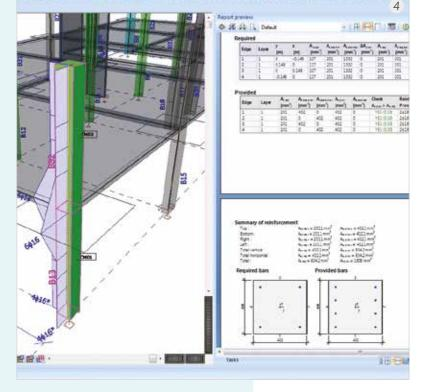


 AECOM - Tongkonan Restaurant (UK).
Individual result components of the 3D model.
ABT - Groninger Forum (NL). Filtering and navigation in large models.

3. Buxton Associates - Mixed-Use Building (UK). Vertical deflections plotted as contours (isobands).

4. Graphical output and calculation report of concrete design.





TRUSTED, SAFE AND ECONOMICAL DESIGN

Design your structure with full confidence in the results. With an expansive code support, SCIA Engineer helps you prepare a design compliant with European, American and other international building codes.

Clear, detailed output of code checks

All intermediate steps, including formulas used and applied code clauses are listed in the report and enable anyone to review and understand the check. The final report can be customized to the required level of detail: from a single-table summary, to a brief overview or the complete in-depth report.

Comprehensive code coverage

SCIA Engineer provides the most comprehensive implementation of the Eurocodes, including National Annexes. In addition, the program includes input from the latest research publications. This qualitydriven approach is applied to all supported materials: reinforced concrete (including steel-fibre reinforced concrete), steel, timber, aluminium, cold-formed steel, steel-concrete composite floors, etc.

Intuitive review of assumptions and parameters All code-related parameters and other settings can be easily reviewed and adapted in well-structured dialogues that include explanatory text and images.


We have decided on SCIA Engineer because it is the best solution in the market today for complex, multimaterial projects. SCIA Engineer allows for quicker modeling of structures, even the most challenging geometries, making our processes much more productive!"

Thiago Mazzuti Guerra, Director – Steng Projetos Estruturai

MORE CONNECTED WITH BIM WORKFLOWS



Porr Design & Engineering -MySky Residential Building (AT). Model transfer between Revit, SCIA Engineer and Allplan.



"

We use SCIA Engineer for both small and large projects. The modeling tools enable us to build analysis models from 3D geometry very quickly. The IFC, DWG and XML file formats allow for a fast and efficient communication with the other project parties."

Gabriel Daum, Project Director Infrastructures & Special Works – Tractebel Engineering S.A.

SCIA ENGINEER PLUGS YOU INTO ANY WORKFLOW

SCIA Engineer easily plugs into any workflow, reducing manual tasks and adaptations, while making working on a project more efficient. The architect, engineer and other project stakeholders can work collaboratively on the project with their specific data and digital models.

Open file formats

SCIA Engineer supports IFC, BCF and other file formats, plugging seamlessly into an Open BIM workflow. Therefore, exchanging models with Allplan Engineering, ArchiCAD, Vectorworks, Solibri and other applications is a breeze.

Proprietary bi-directional links to Revit and Tekla Structures

Optimize the workflow, utilize the strongest points of individual software and maximize your efficiency. The links are designed to support all types of structures, materials and geometries. And you can see revisions made by the other parties for easy tracking and transparency.

Data exchange with Rhino and Grasshopper

Using the XML format or third-party plug-ins, SCIA Engineer enables you to work effectively with designers creating organic geometries.

MAKING OPEN BIM WORK

By using standards and workflows, Open BIM promotes openness that is future-proof, giving you the option to collaborate more easily with project partners, reuse existing data and rework models at a later date, resulting in saved time and costs.

Certified IFC 2x3 import/export

Open BIM is based on the IFC file format. SCIA Engineer was the first structural analysis application certified for both import and export.

SCIA Engineer BIM toolbox

The BIM toolbox is a leading solution that makes Open BIM work for structural analysis. Convert the structural model to analysis members, and also clean up and align the members to get a structure that is ready for meshing and calculation.

Next-generation task management tool

SCIA Engineer smoothly connects to the Allplan Bimplus application, streamlining the real-time task management among project stakeholders. Changes to a model are tracked and instantly visible, giving you the control and the information you need.

EXPERT HELP EVERY STEP OF THE WAY

SCIA Engineer is a powerful tool for our applications, combining sophisticated methods of structural analysis with a very friendly graphical interface – and with a technical support team that we count on."

Carlos Menegazzo, Structural Engineer – BPM



EXPERT LOCAL TECHNICAL SUPPORT TEAMS

Have you come across unexpected results, needed more explanation on how to use certain tools or have you run into a problem that can cause delays in your project? Our technical support team is available to guide and help you, so that you can concentrate on getting on with your work. At SCIA, we always put our customers first with the aim of helping you to achieve great results, every time, in the most efficient way possible.

Highly educated technical support specialists

Our expert team has all the knowledge to get you up to speed faster, so that you can utilize the full power of the software to get the best results.

Local support team

Our teams are based in many countries. This means, you can not only tap into their local country knowledge but also work with them in your language.

Email, call, remote access – whatever you need We work with you in the way you prefer. Whichever type of communication is easiest and most efficient for you, is the one that we can use.

ALL THE TRAINING YOU NEED TO GET YOU UP AND RUNNING

Get the most out of the software by improving your knowledge, and the quality and speed of your work with the training that fits your needs.

The right training that fits your needs

Whatever level of knowledge you have, we provide a wide range of training options – from basic to advanced, personalized to group, in every area our software covers.

Educational resources that fit your learning style Our continuously expanding online resources are information rich. They include learning videos, tutorials, webinars, a user forum, and more.



EDITIONS

EDITIONS TO MATCH YOUR NEEDS

SCIA Engineer, as a versatile modular structural engineering system, provides users with enormous functionality. To help you find the right configuration for your business, you may choose from several Editions: Concept, Professional, Expert and Ultimate. Should you need a custom solution, you can extend your license with additional modules at any time. Moreover, any Edition can be upgraded to a higher one at a later date.

We are committed to providing you with the freedom to purchase SCIA Engineer the way that best suits your needs: buy a permanent license or rent it for a specific project. We also offer a maintenance contract that guarantees you always enjoy the benefits of the latest version of the software and gives you access to our technical support team.



1

MODELLER	CONCEPT	PROFESSIONAL	EXPERT	ULTIMATE	STEEL
Geometry modelling in 3D					
Productivity toolbox: table input, storeys, project templates, etc.					
Engineering Report					
General cross-section editor					
Parametric modelling					
INTEROPERABILITY					
BIM Toolbox					
Revit link	_				
Tekla link			-		
Etabs link			-		
LOADS	_	_	_	_	_
Load panels					
Climatic loads: generator of wind and snow loads					
Mobile loads: influence lines, critical position, code-defined load groups. Train loads: generation: of load positions along a track		-		-	
ANALYSIS					
Linear analysis					
Material non-linear analysis: ties, soil supports, non-linear springs, gaps					
Geometrical non-linear analysis: 2nd order, large displacements					
Stability analysis					
Advanced non-linear analysis: surface elements resisting only pressure, friction springs, general plasticity					
Analysis of cables, membranes					
Non-linear stability analysis					
Soil interaction, nonlinear soil supports in frames					
Material nonlinearity in concrete frames					
Dynamics: eigenmodes analysis					
Dynamics: earthquake, harmonic load, time-history, non-uniform damping, equivalent lateral forces					
Construction Stages					
Sequential analysis					
Modelling and analysis of prestressing					
DESIGN					
Design of reinforced concrete members; Calculation of long-term deflectio	ins			-	
Fire resistance design of concrete members					
Design of prestressed concrete					
Hollow core slabs					
Steel fibre reinforced concrete					
Design of steel members		-			
Fire resistance design of steel members		-			
Cold-formed steel design		-			
Analysis of plastic hinges in steel frames		-			
Steel connections design					
Design of steel members - lateral torsional buckling (2nd order)					
Design of composite floors					
Composite column design					
Design of timber members					
Design of aluminium members					
Design of scaffolding					
Foundation pad design					
Open Design		-			
Load combinations and special checks for bridges					
DRAWINGS					
Picture gallery, paperspace, import & export of DXF/DWG					
General arrangement drawings					
Steel connection drawings					

Please note that the content and selection of the editions and individual modules within are subject to change at any time. Please contact SCIA for the latest information.

40 YEARS IN THE MAKING

ABOUT SCIA

Founded in 1974, SCIA is a structural engineering software company headquartered in Belgium and a member of the globally operating Nemetschek Group. Our aim is to delight our customers by helping them create the best structural designs, from simple to audacious ones. To achieve that, we drive innovation through significant investments in R&D, combined with inspiration and input from our customers.

SCIA operates globally with offices in several European countries and the United States and a network of sales partners and resellers, enabling us to serve our customers on a local level.





GAS



Contact us today for a free trial version or to arrange a personal meeting with a SCIA representative, so that you can experience the power of the software first hand.

KININ

info@scia.net www.scia.net



SCIA nv Corda 2 Kempische Steenweg 309 / bus 0.03 Belgium

info@scia.net

Porthouse Antwerp © Mouton cvba

Π AND AND AN AVAILABLE

N

Thin